



THE 2024 STATE OF HOMELESSNESS

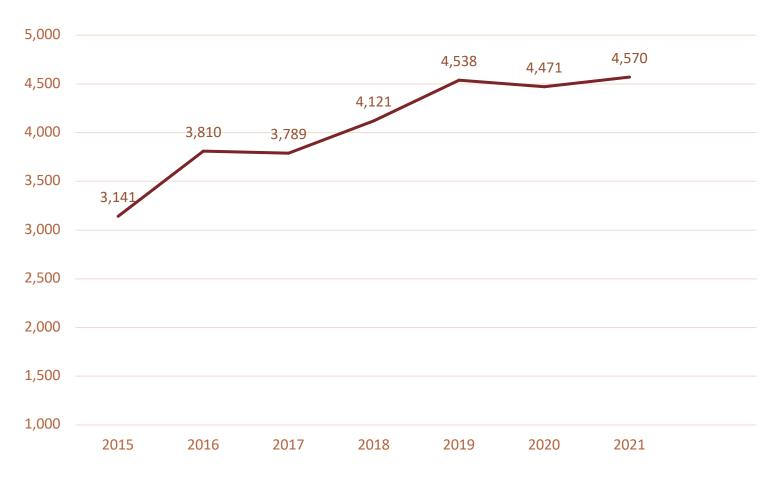




WHERE WE CAME FROM

2015 - 2021: A STEEP RISE IN HOMELESSNESS

Dallas and Collin counties Point-in-Time Count Results, 2015 - 2021



Prior to system transformation, our community saw a 45 % increase in the homeless population.





SET SHARED VISION FOR REDUCING HOMELESSNESS

Communitywide Goals for Measurable Impacts







VETERAN
HOMELESSNESS

SIGNIFICANTLY REDUCE CHRONIC UNSHELTERED HOMELESSNESS

SIGNIFICANTLY REDUCE FAMILY & YOUTH HOMELESSNESS





STRATEGIC & ALIGNED INVESTMENTS TO EXPAND REHOUSING

REAL Time Rehousing Initiative

\$72 Million Public-Private Partnership: collective impact on unsheltered homelessness















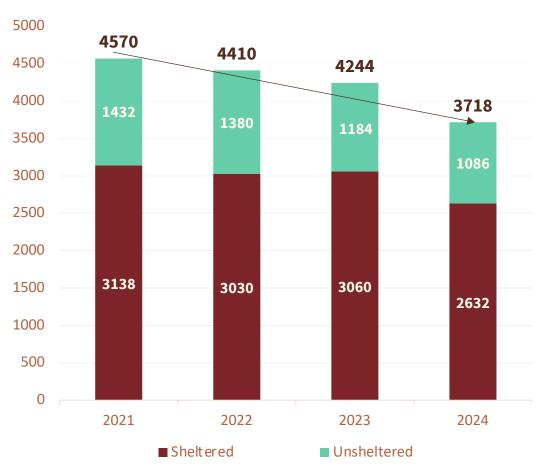




WHERE WE ARE TODAY

TRANSFORMATION LEADS TO THIRD CONSECUTIVE YEAR OF REDUCTIONS





Since 2021 transformation and REAL Time Rehousing launch:

- 19 % reduction Overall
- 24 % decrease in unsheltered homelessness
- Lowest count in nearly a decade





10,137 INDIVIDUALS

HAVE BEEN HOUSED SINCE OUR TRANSFORMATION BEGAN IN 2021.

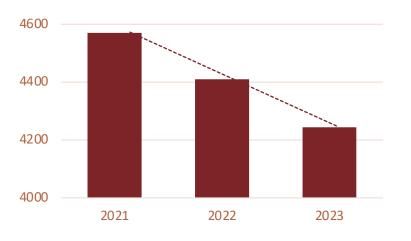




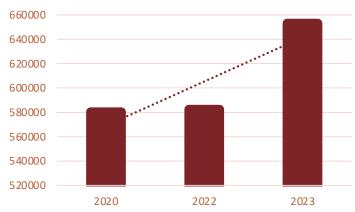


STRATEGIC INVESTMENTS SET US APART FROM OTHER COMMUNITIES

Dallas & Collin Counties, Point in Time Totals



National, Point in Time Totals



- ✓ Among the 27 % of communities nationally that reduced homelessness last year, while national rates soared to record highs
- ✓ 1 of 6 Communities in White House Unsheltered Initiative (All Inside)
- ✓ Top Performing Community, with over 44% increase in annual HUD Homeless Assistance Funding, 2021-2023





INVESTING IN WHAT'S WORKING

Diversion

Housing-Focused Street Response

Integrated Behavioral Health





Veterans 287

21.37% Decrease Since 2023

Chronic 646

6.51% Decrease Since 2023

Youth 130

22% Decrease Since 2023

Families 805

14.9% Decrease Since 2023



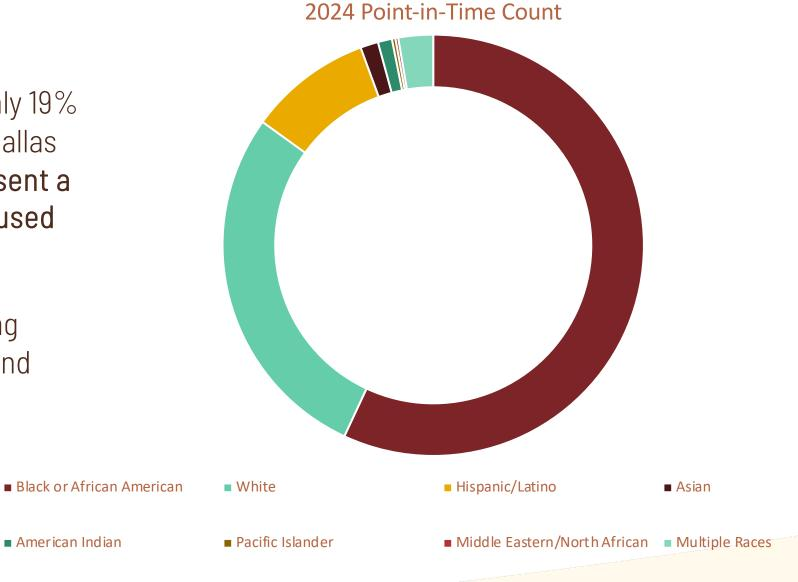


RACIAL EQUITY

Black households make up only 19% of our general population in Dallas and Collin counties yet represent a staggering 57% of our unhoused population.

This is a result of wide-ranging impacts of systemic racism and inequities.

American Indian





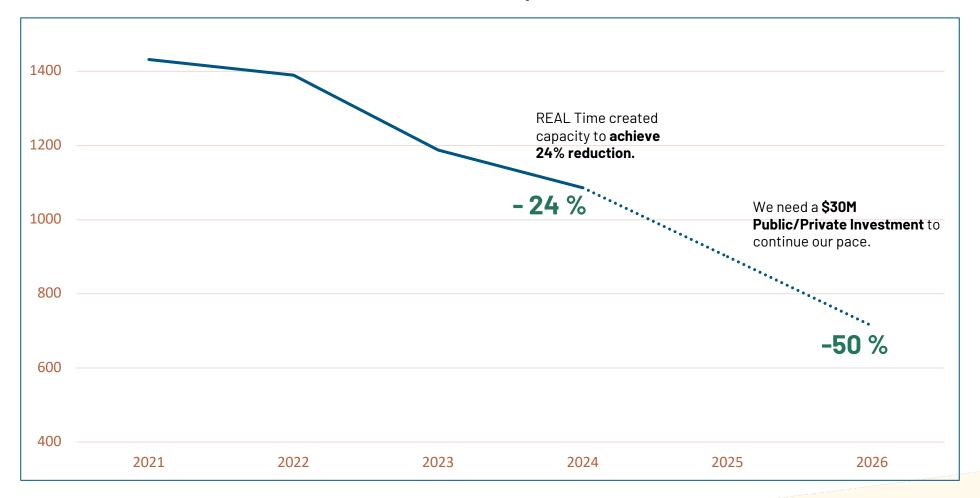




WHERE WE ARE GOING

REACHING THE NEXT BIG MILESTONE: 50 % REDUCTION IN UNSHELTERED HOMELESSNESS (2021-2026)

Dallas and Collin counties Unsheltered Population, Point in Time 2021-2026






CONTINUING TO MOVE THE NEEDLE ON UNSHELTERED HOMELESSNESS

Street to Home Encampment Response







Address public health and safety, while ending homelessness through connections to housing and support

Target and prioritize locations across the community

Bring rehousing services and integrated behavioral healthcare to each site

Coordinated with local government to maintain site closure





THANK YOU TO OUR SPONSORS

Gold Sponsors:

Blue Cross and Blue Shield of Texas CORT

Dominium

Drs. Debra and David Woody III

Marilee and Charles O'Connell The Stewpot, First Presbyterian Church of Dallas

Silver Sponsors:

Carol and Steve Aaron
Catholic Charities of Dallas
Congregation Shearith Israel
Dr. Philip Huang

Molly Van Ort Nancy Best United Way Metropolitan Dallas

Vogel
Volunteers of America Texas
WAK Management Company

Blue Sponsors:

Ann & Tim Gavin
AdvanceNet Labs
Apartment Association of Greater Dallas
Children's Health

Daniel Roby
Ensemble
First UMC Dallas
Gary Cochran

Marsha Clark Temple Emanu-El Temple Shalom







THANK YOU FOR JOINING US FOR THE 2024 STATE OF HOMELESSNESS ADDRESS